Symptoms and Current Treatment of Nutcracker Syndrome

Keith D. Calligaro, MD, Kryssy Maloni, MD, Matt Carpiniello, MD, Douglas Troutman, DO, Matthew Dougherty, MD

> Pennsylvania Hospital Philadelphia, PA

51st Annual VEITH Symposium. November 19, 2024. Pennsylvania Hospital

Renn Medicine

No Disclosure

🐺 Penn Medicine

CLARIFICATION

SMA Syndrome

- Compression of duodenum between SMA and aorta
- Symptoms = N/V, decreased appetite
- Rx = gastro-jejunal bypass

DON'T WASTE TIME - REFER TO GENERAL SURGERY

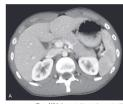
Nutracker Syndrome

- . Compression of L renal vein between SMA and aorta (or compression of L renal vein posterior to aorta)
- Symptoms = hematuria, L flank pain, pelvic congestion syndrome
- Rx = L renal vein stent or L renal vein bypass

THIS IS A VASCULAR CONDITION

🐺 Penn Medicine

Nutcracker Syndrome



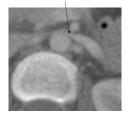


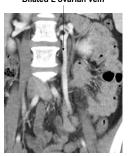
- Compression of L Renal vein between Aorta/SMA ("Anterior") or between Aorta/Spine ("Posterior")
- Symptoms L flank pain, hematuria, pelvic pain & varicosities
- Imaging Duplex; CT/MRI; Left renal venogram

🐺 Penn Medicine

48F w/ flank and pelvis pain, +UA for blood

Compression of LRV between overlying SMA & underlying aorta

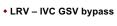




🕱 Penn Medicine

Nutcracker Syndrome – Treatment Options

- L renal vein stent (stent migration = 7%)
- · L renal vein transposition
 - + GSV patch angioplasty
 - + GSV cuff



• L ovarian vein transposition









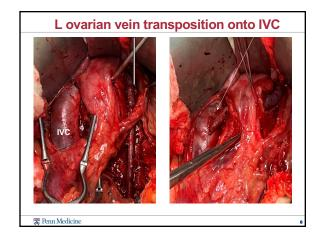
Penn Medicine

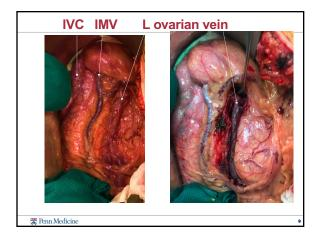
Page 1

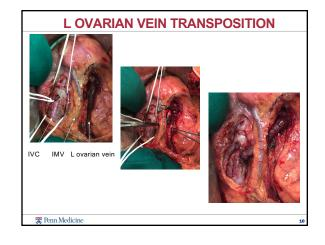
Left ovarian vein transposition

- Midline laparotomy
- Colon / small bowel retracted
- L ovarian vein dissected from L renal vein down to pelvic brim.
- Side branches tied, divide lower L ovarian V.
- · Distal IVC dissected free.
- Ovarian vein tunneled under mesentery (anterior to aorta) to IVC.
- Side-biting clamp on distal IVC.
- End-to-side anastomosis.

🐺 Penn Medicine







CLARIFICATION

SMA Syndrome

- Compression of duodenum between SMA and aorta
- Symptoms = N/V, decreased appetite
 Rx = gastro-jejunal bypass
- DON'T WASTE TIME REFER TO GENERAL SURGERY

Nutracker Syndrome

- Compression of L renal vein between SMA and aorta (or compression of L renal vein posterior to aorta)
- Symptoms = hematuria, L flank pain, pelvic congestion syndrome
- Rx = L renal vein stent or L renal vein bypass
 THIS IS A VASCULAR CONDITION

Renn Medicine

